# Weekly Homeless Solutions Update

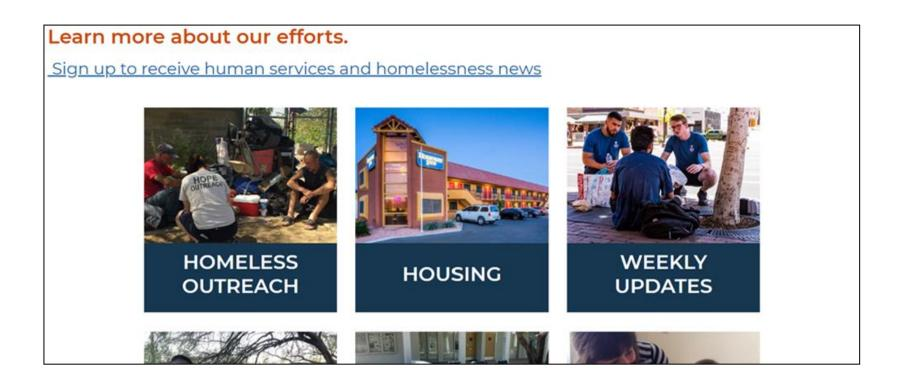
Week of Dec 12<sup>th</sup> – Dec 18<sup>th</sup> 2022



# Tempe.

### Weekly Posted Homeless Solutions Updates

www.tempe.gov/EndingHomelessness



https://www.tempe.gov/government/human-services/housing-services/homeless-solutions-weekly-updates

# Week of Dec 12<sup>th</sup> – Dec 18<sup>th</sup> 2022



### **HOPE Outreach Engagement**

Total number of HOPE engagements	234		10337	
Engagements actual case management towards housing	78	33.33%	2149	20.79%
Individuals sheltered	14	5.98%	539	5.21%
Individuals HOPE assisted in housing in own unit or family/friends directly from the street	12	5.13%	178	1.72%
Total assisted in a housing resolution	26	11.11%	717	6.94%
Individuals received or ordered vital documentation for housing	13	5.56%	420	4.06%
Individuals connected with additional medical care (ER, Urgent Psych Center, Detox/Rehab, Mental Health Provider)	12	5.13%	577	5.58%

### **Non-Congregate Shelter**

Rooms occupied at Super 8	38/47	80.85%
Rooms occupied at 2101	16/20	80%
Total move outs from shelters	8	

Average from April 1st 2022		
91.8%		
88.15%		
7.03/week		

Aggregate from April 1st

2022

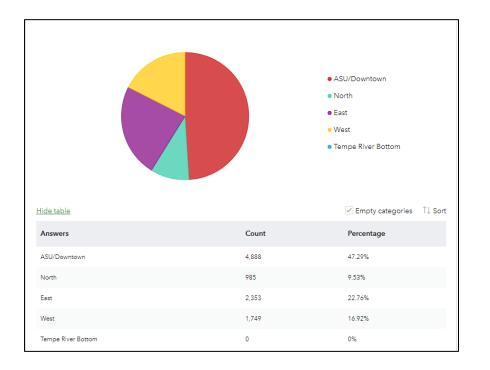
### **HOPE Outreach by Zone**



Week of Dec 12<sup>th</sup> – Dec 18<sup>th</sup> 2022



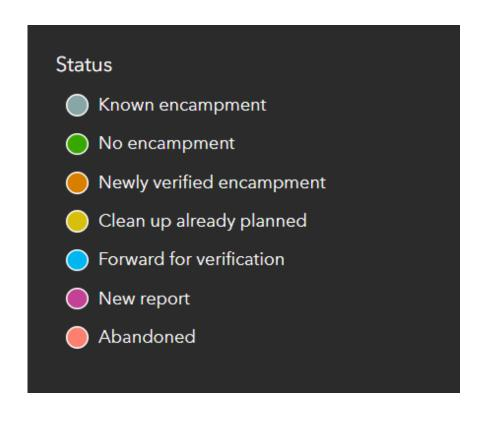
### Aggregate from April 1st 2022

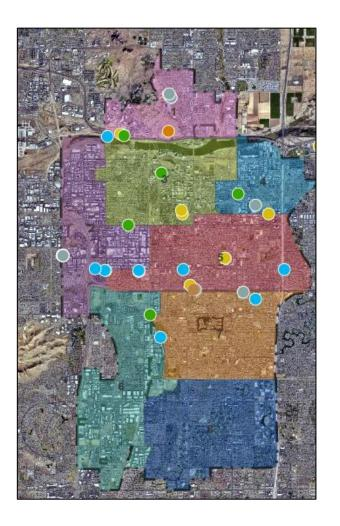


# Reported Encampment's Follow Up



Week of Dec 12 <sup>th</sup> – Dec 18 <sup>th</sup> 2022	
Total number of encampments being contacted by HOPE	56





### Week of December 12th- December 18<sup>th</sup> 2022



CARE 7 Crisis Response (7-day Data)		
Total number of crisis van calls for this week	52	
Dispatches involving homelessness	12	22%
Van clients referred to HOPE	7	
Transported for behavioral health care	1	
Transported for substance use treatment	1	
Transported for medical care	0	
Transported to homeless service / cooling center	0	
Provided resources / no service connection	3	
Client refused services / declined resources	0	
Mental Health Court new referrals	1	
Veterans' Court new referrals	0	
PAS / Tempe St. Luke's new referrals	0	
Total number of phone calls	115	
Phone calls regarding homelessness	50	43%

	Totals		
	1395		
[	343	25%	
202	66		
16, 2	41		
ay 1	56		
<b>S</b>	25		
rtin	19		
Sta	84		
ata (	51		
e Da	17		
Cumulative Data (Starting May 16, 2022)	17		
mul	4		
Cu	2553		
	1117	44%	

# **Tempe Fire Medical Rescue**



Week of December 12 <sup>th</sup> – December 18 <sup>th</sup> 2022		Aggregate from April 1st 2022
Number of EMS calls with patients identified as experiencing homelessness	50	2031
Call volume as an approximate percentage of all EMS calls	13%	15%
Number of unique individuals	48	1462
Number of patients who received care coordination with Patient Advocate Services	0	89

### Week of December 12<sup>th</sup> – 18<sup>th</sup> 2022



Police Engagement		Current	
Total number Chiefs Office of Community Policing - Generated Calls for Service and Self Initiated Activity	Senerated Calls for Service and Self		
Total number of Patrol Generated Community	7	128	
Calls for Service + Officer Self-Initiated Activity (at Intersections/Parks)		135	
Number of Encampments Addressed (Ongoing; Needs Followup)	ressed 35		
Number of Encampments Resolved (Total PD Cleared)		L7	
of Trespass Letters Received 34		34	

35 Week Aggregate	Current
Total number Chiefs Office of Community Policing - Generated Calls for Service and Self Initiated Activity	1992
Total number of Patrol Generated Community Calls for Service + Officer Self-Initiated Activity (at Intersections/Parks)	3176
Number of Encampments addressed	702
Number of Encampments Resolved / Cleared (total police department)	502
# of Trespass Letters Received	342