Week of Nov 28th – Dec 4th 2022





Weekly Posted Homeless Solutions Updates

www.tempe.gov/EndingHomelessness

<image>

https://www.tempe.gov/government/human-services/housing-services/homeless-solutions-weekly-updates

Week of Nov 28th – Dec 4th 2022



HOPE Outreach Engagement				Aggregate from April 1 st 2022	
Total number of HOPE engagements	221		9934		
Engagements actual case management towards housing	27	12.22%	2033	20.47%	
Individuals sheltered	12	5.43%	524	5.27%	
Individuals HOPE assisted in housing in own unit or family/friends directly from the street	3	1.36%	164	1.65%	
Total assisted in a housing resolution	15	6.79%	688	6.93%	
Individuals received or ordered vital documentation for housing	9	4.07%	398	4.01%	
Individuals connected with additional medical care (ER, Urgent Psych Center, Detox/Rehab, Mental Health Provider)	4	1.81%	557	5.61%	

Non-Congregate Shelter			Average from April 1 st 2022
Rooms occupied at Super 8	45/47	95.74%	92.27%
Rooms occupied at 2101	18/21	85.71%	88.12%
Total move outs from shelters	13		6.61/week

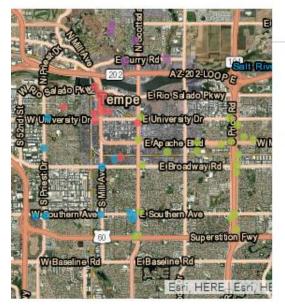


HOPE Outreach by Zone



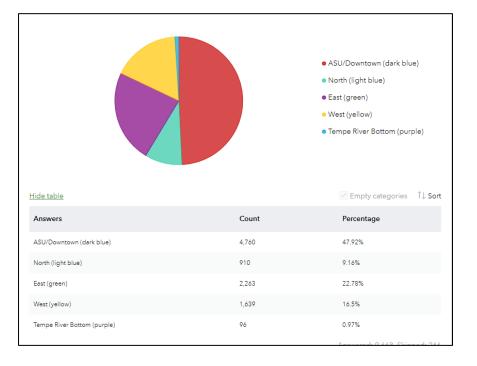
Week of Nov 28th – Dec 4th 2022

Aggregate from April 1st 2022



Leg	gend	
	ASU/Downtown	

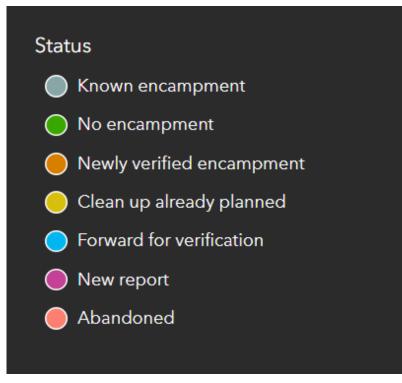
- North
- East
- West
- Tempe River Bottom



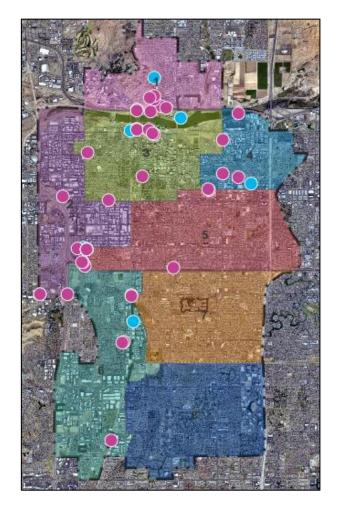


Reported Encampment's Follow Up

Week of Nov 28 th – Dec 4 th 2022	
Total number of encampments being contacted by HOPE	83







Week of November 28th – December 4th 2022



CARE 7 Crisis Response (7-d	ay Data)			Totals	
Total number of crisis van calls for this week	37			1306	
Dispatches involving homelessness	11	30%		323	25%
Van clients referred to HOPE	5		2022)	59	
Transported for behavioral health care	0		6	40	
Transported for substance use treatment	0		ay 1	55	
Transported for medical care	0		g May	25	
Transported to homeless service / cooling center	0		(Starting	19	
Provided resources / no service connection	0		Star	81	
Client refused services / declined resources	0			51	
Mental Health Court new referrals	1		e Data	16	
Veterans' Court new referrals	0		ative	17	
PAS / Tempe St. Luke's new referrals	0		Cumulative	4	
Total number of phone calls	96		Cul	2310	
Phone calls regarding homelessness	44	46%		1015	44%



Tempe Fire Medical Rescue



Week of November 28th – December 4th 2022		
Number of EMS calls with patients identified as experiencing homelessness	42	1,993
Call volume as an approximate percentage of all EMS calls	10%	15%
Number of unique individuals	41	1,438
Number of patients who received care coordination with Patient Advocate Services	0	89



Week of November 28th – December 4th 2022

Current		
34	33 Week Aggregate	Current
	Total number Chiefs Office of Community Policing - Generated	1937
2 166	Calls for Service and Self Initiated Activity	
168	Total number of Patrol Generated Community Calls for Service + Officer Self-Initiated Activity (at Intersections/Parks)	2874
12	Number of Encampments addressed	639
14	Number of Encampments Resolved / Cleared (total police department)	477
14	# of Trespass Letters Received	304
	34 2 166 168 12 14	34 33 33 Week Aggregate 2 166 Total number Chiefs Office of Community Policing - Generated Calls for Service and Self Initiated Activity 168 Total number of Patrol Generated Community Calls for Service + Officer Self-Initiated Activity (at Intersections/Parks) 12 Number of Encampments addressed 14 Number of Encampments Resolved / Cleared (total police department)

