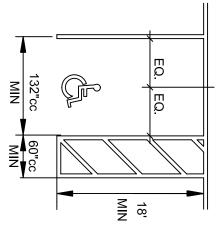
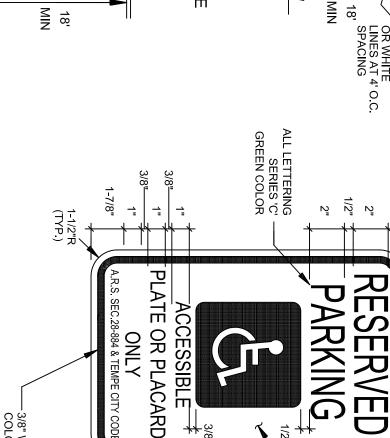


12



VAN ACCESSIBLE SPACE



**1** 72 **1** 

WHITE
REFLECTIVE
BACKGROUND
(TYP.)

181

1/2"

A.R.S. SEC.28

384 & TEMPE CITY CODE

1" MAX

WHITE
REFLECTIVE
BACKGROUND

PLATE (

OR PLACARD ESSIBLE

ONLY

## CITY OF TEMPE ACCESSIBLE PARKING SIGN STANDARD

3/8" WIDE GREEN COLOR BAND (TYP.)

1-1/2"

3/8" WIDE GREEN COLOR BAND (TYP.)

ALL LETTERING
- SERIES 'D'
GREEN COLOR

12"

1-1/2" 1-1/2"

1/2"

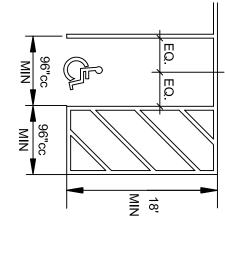
ACC!

ESSIBL

ರ್ಷ

 $\geq$ 

INTERNATIONAL SYMBOL OF ACCESSIBILITY ON PARKING SIGN SHOWN WHITE ON 6"X6" BLUE FIELD WITH 1/2 INCH RADIUS CORNERS.



ACCESSIBLE SPACE ALTERNATE VAN

 THE BOTTOM OF THE SIGN SHALL BE 60 INCHES MINIMUM ABOVE FINISHED FLOOR OR GROUND SURFACE. NOTES FOR ACCESSIBLE PARKING SIGN & PARKING SPACE:

- 2)
- THE SIGN FACE SHOULD BE LOCATED NO FARTHER THAN 6 FEET FROM THE FRONT OF EACH PARKING SPACE. SIGNS SHALL BE PROPERLY CENTERED ON THE PARKING SPACE.
- THE INTERNATIONAL SYMBOL OF ACCESSIBILITY SHALL BE PLACED ON THE PAVEMENT WITHIN EACH ACCESSIBLE PARKING SPACE. A BLUE BACKGROUND WITH YELLOW OR WHITE BORDER MAY SUPPLEMENT THE WHEECHAIR SYMBOL.

4

 $\omega$ 

## NOTES FOR VAN ACCESSIBLE SIGN:

- 1) THE BOTTOM OF THE VAN ACCESSIBLE SIGN SHALL BE 60 INCHES MINIMUM ABOVE FINISH FLOOR OR GROUND SURFACE.
- 2) THE VAN ACCESSIBLE SIGN SHALL BE CENTERED UNDER THE ACCESSIBLE PARKING SIGN AS SHOWN.
- <u>3</u> FOR MORE INFORMATION ON RESERVED PARKING SIGN, SEE ACCESSIBLE PARKING SIGN DETAIL LEFT.

APPROVED:



MARKING/SIGNAGE ON PRIVATE DEVELOPMENT ADA ACCESSIBLE PARKING SPACES