# Weekly Homeless Solutions Update

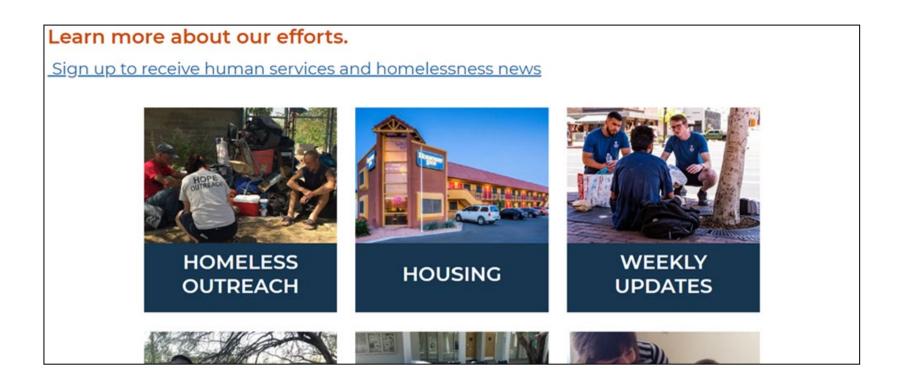
Week of Dec 26<sup>th</sup> – Jan 1<sup>st</sup>, 2023



# Tempe.

### **Weekly Posted Homeless Solutions Updates**

www.tempe.gov/EndingHomelessness



https://www.tempe.gov/government/human-services/housing-services/homeless-solutions-weekly-updates



## **Current Happenings**

Healthy Giving – "Real Change, Not Spare Change"

- Collaboration with ADOT to place signs at strategic locations to inform the community of the initiative
- Additional informative communication includes a press release for the community, 9 downtown digital IKE screens, Tempe Harkins Theatre ads, Tempe 11 ads, and social media
- Continued collaboration with ASU and TEAM Tempe Business
   Partners to promote the initiative

The areas of focus for our proactive responses this week are:

Mill Avenue, Papago Park, and Union Pacific Railroad Property

### Week of Dec 26<sup>th</sup> – Jan 1<sup>st</sup>, 2023

# Aggregate from April 1st

### **HOPE Outreach Engagement**

			_	
Total number of HOPE engagements	228		10784	
Engagements actual case management towards housing	83	36.4%	2311	21.43%
Individuals sheltered	10	4.39%	557	5.17%
Individuals HOPE assisted in housing in own unit or family/friends directly from the street	7	3.07%	196	1.82%
Total assisted in a housing resolution	17	7.46%	753	6.98%
Individuals received or ordered vital documentation for housing	15	6.58%	606	5.62%
Individuals connected with additional medical care (ER, Urgent Psych Center, Detox/Rehab, Mental Health Provider)	20	8.77%	449	4.16%

### **Non-Congregate Shelter**

Rooms occupied at Super 8	43/44	97.73%
Rooms occupied at 2101	23/28	82.14%
Total move outs from shelters	6	

Average from April 1st 2022
91.94%
87.65%
6.83/week

2022

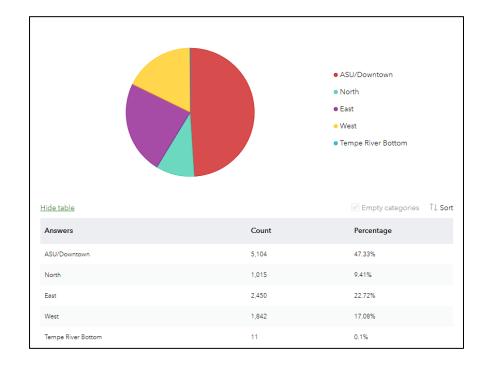
### **HOPE Outreach by Zone**



Week of Dec 26<sup>th</sup> – Jan 1<sup>st</sup>, 2023

# Mariborough Park ASU/Downtown North East West Tempe River Bottom others

### Aggregate from April 1st 2022



### Reported Encampment's Follow Up



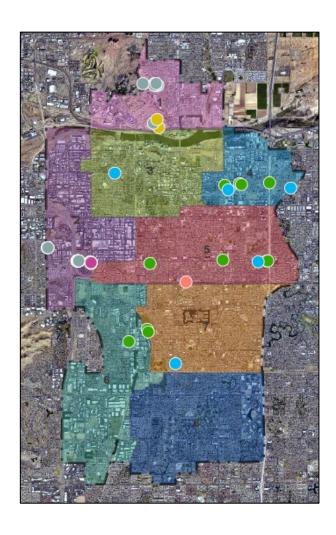
Week of Dec	26 <sup>th</sup> - Jan	1 <sup>st</sup> , 2023
-------------	------------------------	------------------------

Total number of encampments being contacted by HOPE

134

### Status

- Known encampment
- No encampment
- Newly verified encampment
- Clean up already planned
- Forward for verification
- New report
- Abandoned



### Week of December 19th - December 25th, 2022



CARE 7 Crisis Response (7-day Data)			
Total number of crisis van calls for this week	36		
Dispatches involving homelessness	6	17%	
Van clients referred to HOPE	2		
Transported for behavioral health care	1		
Transported for substance use treatment	1		
Transported for medical care	0		
Transported to homeless service / cooling center	0		
Provided resources / no service connection	2		
Client refused services / declined resources	0		
Mental Health Court new referrals	(no court)		
Veterans' Court new referrals	(no court)		
PAS / Tempe St. Luke's new referrals	0		
Total number of phone calls	85		
Phone calls regarding homelessness	46	54%	

Totals		
	1467	
<b>~</b>	358	24%
202	68	
16, 2	42	
ay 1	57	
<b>∑</b>	25	
rtin	19	
Sta	86	
ata (	51	
e Dê	17	
ativ	17	
Cumulative Data (Starting May 16, 2022)	4	
Cu	2724	
	1200	44%

### **Tempe Fire Medical Rescue**



Week of December 26th 2022 – January 1st 2023		Aggregate from April 1st 2022
Number of EMS calls with patients identified as experiencing homelessness	41	2169
Call volume as an approximate percentage of all EMS calls	12%	15%
Number of unique individuals	33	1550
Number of patients who received care coordination with Patient Advocate Services	0	89

### Week of December 26<sup>th</sup> 2022 – January 1<sup>st</sup> 2023



Police Engagement		Current	
Total number Office of Community Policing Calls for Service + Self Initiated Activity	61		
Total Community Calls for Service + Officer Self-Initiated Activity	4	149	
(at Intersections/Parks)	153		
Number of Encampments Addressed (Ongoing; Needs Followup)	3	30	
Number of Encampments Resolved (Total PD Cleared)		17	
# of Trespass Letters Received		3	

37-Week Aggregate	Current
Total number Office of Community Policing Calls for Service + Self Initiated Activity	2101
Total Community Calls for Service + Officer Self-Initiated Activity (at Intersections/Parks)	3477
Number of Encampments addressed	749
Number of Encampments Resolved (Total PD Cleared)	533
# of Trespass Letters Received	347